Oceanological and Hydrobiological Studies

International Journal of Oceanography and Hydrobiology

Volume 53, No. 1 March 2024 pages (31-39)

🗲 sciendo

ISSN 1730-413X eISSN 1897-3191

Integrated multi-trophic aquaculture of the European flat oyster (*Ostrea edulis* Linnaeus, 1758): A case study from Boka Kotorska Bay (Montenegro)

by

Slađana Nikolić^{1,*}, Milica Mandić¹, Vladimir Pešić², Zdravko Ikica¹, Ines Peraš¹

DOI: https://doi.org/10.26881/oahs-2024.1.05 Category: Short communication Received: March 16, 2023 Accepted: September 1, 2023

¹Institute of Marine Biology, University of Montenegro, Put I Bokeljske brigade 68, 85330 Kotor, Montenegro

²Faculty of Science and Mathematics, Department of Biology, University of Montenegro, Džordža Vašingtona bb, 81000 Podgorica, Montenegro

Abstract

Although integrated multi-trophic aguaculture (IMTA) is recognized as a strategy to control and minimize the impact of fish farming on the marine environment, there are still many unknowns when it comes to this type of farming. This paper presents the results of research on the growth of European flat oysters in IMTA and monoculture systems. Growth was monitored at three different sites: near fish cages, 100 m from fish cages, and in a monoculture system, during an 18-month experiment. The highest mortality occurred at the site near the fish cages. At the end of the experiment, all monitored individuals reach commercial size, except for four individuals at the site near the fish cages. There were statistically significant differences in oyster growth with respect to site and period. At the site near the fish cages, oyster growth was significantly lower compared to the growth at the two other sites. The most intense growth of oysters occurred during the spring and early summer period. Our results indicate that the production cycle of oysters in integrated aquaculture and monoculture is quite similar and that sites directly adjacent to fish cages should be avoided for oyster farming.

Key words: Oysters, marine aquaculture, IMTA, Adriatic Sea

* Corresponding author: sladjanag@ucg.ac.me

online at www.oandhs.ug.edu.pl

Slađana Nikolić, Milica Mandić, Vladimir Pešić, Zdravko Ikica, Ines Peraš

1. Introduction

Marine aquaculture, specifically marine fish farming, is an important food sector that is typically carried out in sheltered coastal areas, particularly bays. In such areas, the marine environment may be greatly adversely impacted by eutrophication caused by the influx of organic matter originating from fish farms into the water column. Therefore, integrated multi-trophic aquaculture (IMTA) has been recognized as a good solution for overcoming the negative impact of fish farming. In addition to reducing the negative impact on the aquatic ecosystem, IMTA also implies diversification, i.e. introduction of new species into aquaculture (Troell et al. 2003; Barrington et al. 2009; Giangrande et al. 2020).

IMTA can be defined as the cultivation of fed aguaculture species, such as fish, in association with other species capable of extracting organic and/ or inorganic matter from seawater, such as bivalves (Giangrande et al. 2020). Sabellids, sponges, cucumbers, polychaetes, and macroalgae are also recognized as very good candidates for IMTA (Giangrande et al. 2020; Nederlof et al. 2020; Grebe et al. 2021; Grosso et al. 2021). According to Cunha et al. (2019), integrated production of fish, oyster, phytoplankton, and macroalgae is an improved system compared to regular semi-intensive fish production. Although the benefits of IMTA are well known and academic attention has increased during the last two decades, this concept has not yet become a commercial reality in European marine aquaculture (Kleitou et al. 2018).

Since the eastern Adriatic Sea, including the Montenegrin coast, represents an oligotrophic environment (Tičina et al. 2020), marine aquaculture is only found in sheltered coastal areas that are mesotrophic or even eutrophic. One such area is Boka Kotorska Bay, the only sheltered area along the Montenegrin coast, where there are two fish and about 20 shellfish farms (Mandić et al. 2016; Gvozdenović et al. 2017; MONSTAT 2023). The Montenegrin marine aguaculture sector is stagnant despite the natural available potential, with 2021 production of 43 t of sea bass (Dicentrarchus labrax), 36 t of sea bream (Sparus aurata), 186 t of mussels (Myilus galloprovincialis), and 32 t of oysters (Ostrea edulis) (MONSTAT 2023). Both fish farms are integrated farms, where fish and bivalves are farmed together.

In integrated bivalve–fish aquaculture, bivalves, as filter feeders, can remove organic particles as well as uneaten fish food from the water column (Redmond et al. 2010), thereby reducing eutrophication and increasing biomass production (Peharda et al. 2007). Consequently, native and commercially most important bivalves, such as the Mediterranean mussel (*Mytilus galloprovincialis* Lamarck, 1819) and the European flat oyster (*Ostrea edulis* Linnaeus, 1758), are good choices for integrated farming in the Mediterranean.

Currently, IMTA in the Mediterranean is only being developed on an experimental scale, and studies have yielded mixed results with regard to bivalve–fish integrated aquaculture. Some studies have suggested that bivalves are capable of feeding on particles derived from fish farms, which in turn enhances their growth rate (Mazzola & Sarà 2001; Lander et al. 2004; 2012; Peharda et al. 2007; Reid et al. 2010; MacDonald et al. 2011). Conversely, other studies have demonstrated negligible or even absent bivalve growth increase in fish farms (Cheshuk et al. 2003; Navarrete-Mier et al. 2010; Irisarri et al. 2015; Aguado-Giménez et al. 2014; Župan et al. 2016).

This article presents a pilot study of spatial and temporal differences in *O. edulis* growth in Boka Kotorska Bay, the only marine aquaculture area along the Montenegrin coast. The starting hypothesis was that oysters farmed in the proximity to fish cages consume organic waste originating from fish farms, which ultimately results in better growth. To investigate this hypothesis, the growth of oysters across three distinct sites was monitored: near fish cages, 100 m from fish cages, and in a monoculture system, for a period of 18 months.

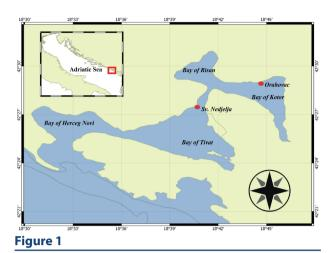
2. Materials and methods

2.1. Study area

The study was conducted at two locations in Boka Kotorska Bay, Montenegro, in the southern Adriatic Sea (Fig. 1). One location was a fish and shellfish farm in the village of Orahovac, the municipality of Kotor (42°29'07.8"N; 18°44'42.36"E), while the other was the Sveta Nedjelja (Sv. Nedjelja) shellfish farm in the village of Kamenari, the municipality of Herceg Novi (42°27'30.96"N; 18°40'21.36"E). The straight-line distance between the two study locations is 8 km. The Orahovac farm is an integrated farm where S. aurata, D. labrax, M. galloprovincialis, and O. edulis are farmed together. Two sites on the Orahovac farm were selected for the experimental part of the study: the shellfish long-line closest to the floating fish cages (NBL), which was 10 m from the cages, and the shellfish long-line furthest (about 100 m) from the fish cages (NUD). The Sv. Nedjelja farm is a shellfish farm that produces M. galloprovincialis, as well as O. edulis, and therefore one site (SVN) was selected for the experiment on this farm.

www.oandhs.ug.edu.pl





Location of the sampling sites (SVN at Sv. Nedjelja, NBL and NUD at Orahovac)

2.2. Experimental design

The growth experiment was conducted over a period of 18 months, from March 2015 to September 2016. In March 2015, oysters of a similar size ($43.5 \pm 6.5 \text{ mm}$) and age (approximately 13 to 15 months) were collected from the natural population in Boka Kotorska Bay and cleaned of fouling organisms. Vernier calipers were used to measure the shell length of each individual, with an accuracy of 0.1 mm.

All oysters were marked with improvised tags made of waterproof plastic mats designed for use in kitchens (WelkHOME, Italy). The mats were cut into rectangles measuring approximately 12×5 mm, and markings were etched onto the surface using a scalpel and soldering iron, with waterproof felt-tip markers used to enhance visibility. The numbered tags were attached to the oyster shells using a two-component waterproof adhesive (ABRO EPOXY STEEL, U.S.A.). During the tagging process, the oysters were exposed to air for approximately 2 to 3 min, until the adhesive hardened.

The marked and measured oysters were placed in plastic baskets ($48 \times 29 \times 5$ cm, with a stretched mesh size of 2 cm) and suspended in the water at a depth of 2 to 3 m in March 2015. A total of 110 individuals were placed at each site, resulting in 330 individuals in total. Every other month, the oysters were removed from the water, measured, cleaned of fouling organisms, and re-suspended in water. The oysters were measured on nine occasions: 1) March 2015 – May 2015; 2) May 2015 – July 2015; 3) July 2015 – September 2015; 4) September 2015 – November 2015; 5) November 2015 – January 2016; 6) January 2016 – March 2016; 7) March 2016 – May 2016; 8) May 2016 – July 2016; and 9) July 2016 – September 2016.

Temperature and salinity at both locations were measured monthly between March 2015 and September 2016, at a depth of 2 to 3 m, using a Multiline P4 WTW probe.

2.3. Data analysis

Microsoft Office Excel 2013 was used for descriptive statistics and data visualization. Repeated measures two-way ANOVA with Tukey post hoc test in the R Statistical Environment were used to test growth ratios. The parameters of the von Bertalanffy growth equation ($L_t = L_{\infty} [1 - e^{-k(t-t)}]$) were estimated using Munro's method from the FISAT II v.1.2.2 statistical package (Gayanilo et al. 2005), where L_t is the length of the oyster over time, L_{∞} is the asymptotic size, and k is the growth coefficient.

3. Results

Temperature and salinity values of seawater are presented in Figures 2 and 3. The minimum temperature of 10.5°C was observed at Sv. Nedjelja in January 2016, while the maximum temperature of 27.9°C was recorded at Orahovac in July 2015. The average water temperature during the study period was 19.4°C and 19.3°C at Sv. Nedjelja and Orahovac, respectively. The salinity of water ranged from a minimum value of 15.5 PSU at Orahovac in May 2016 to a maximum value of 37.1 PSU at Sv. Nedjelja in December 2015. The average water salinity during the study period was 31.5 PSU and 27.8 PSU at Sv. Nedjelja and Orahovac, respectively.

A total of 169 individuals survived the entire experiment. The highest mortality rate was observed at the NBL site, with 56 individuals and an additional

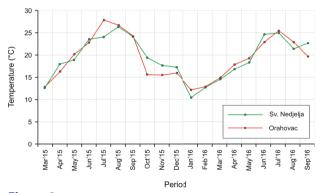


Figure 2

Monthly temperature values at both locations (Sv. Nedjelja and Orahovac) at a depth of 2 m to 3 m

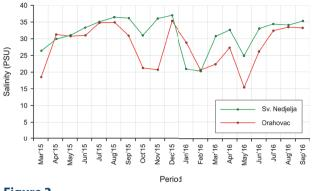


Figure 3

Monthly salinity values at both locations (Sv. Nedjelja and Orahovac) at a depth of 2 m to 3 m

14 individuals lost during the experiment. In total, 49 and 42 individuals died at the NUD and SVN sites, respectively. The highest mortality rate among all three sites was recorded during the third and fourth survey periods (July to November 2015). No mortality was recorded during the first and last survey periods. The mortality rate was higher in 2015 compared to 2016 (Table 1).

At the beginning of the experiment, oysters at all three sites had similar average lengths (Table 2). After 18 months, the average length of oysters at the NBL site was lower compared to NUD and SVN. The difference between the average length reached and

			Table 1		
Mortality in oysters by sampling period and site					
Period	NBL	NUD	SVN		
Mar'15-May'15	0	0	0		
May'15-Jul'15	5	9	12		
Jul´15-Sep´15	33	16	14		
Sep'15-Nov'15	18	18	11		
Nov'15-Jan'16	14*	3	3		
Jan'16-Mar'16	0	2	1		
Mar'16-May'16	0	1	0		
May'16-Jul'16	0	0	1		
Jul´16-Sep´16	0	0	0		
Sum	70	49	42		

*basket with 14 individuals lost

Table 2

Average oyster length and standard deviation per site, at the beginning and end of the experiment

Period	NBL	NUD	SVN	
Penod	mm			
Beginning (Mar'15)	43 ± 6.5	42.9 ± 6.5	44.6 ± 6.5	
End (Sep´16)	75.4 ± 11	82.5 ± 9.3	85 ± 9	
Difference	32.4 ± 11	39.5 ± 10.1	40.3 ± 10.4	

www.oandhs.ug.edu.pl

the initial length was also the lowest at the NBL site. The average length reached, as well as the difference between length reached and initial length, between the NUD and SVN sites were similar.

After 18 months, all individuals at the NUD and SVN sites reached the commercial size of 60 mm in length, as defined by law (Official Gazette of Montenegro 65/2015), while four individuals at the NBL site did not reach the size. At the SVN site, 94% of the individuals reached the necessary commercial size after just 10 months, while at the NUD and NBL sites, 80% of the individuals reached the commercial size after the same period. Considering that the oysters were about 13 to 15 months old at the beginning of the experiment, it was estimated that the oyster production cycle was slightly shorter at the SVN site (23 to 25 months).

There were statistically significant differences in oyster growth according to site and period (Fig. 4; Table 3). Oysters from the NUD and SVN sites had similar growth rates, statistically higher compared to oysters from the NBL site. In terms of period, the highest growth rate was observed during the first period (March 2015 to May 2015), while the slowest growth was observed during the last two periods (May 2016 to July 2016 and July 2016 to September 2016).

Table 3

Analysis of oyster growth increments using repeatedmeasures ANOVA with Tukey post hoc comparison

Factor	d.f.	F	Р	Post hoc comparison
Period	8	119.321	< 0.001	8 = 9 < 3 = 6 < 4 = 7 = 5 < 2 < 1 *
Site	2	7.536	< 0.001	NBL < NUD = SVN
Interaction	16	9.665	< 0.001	
Error	1494			

*1 – Mar'15-May'15; 2 – May'15-Jul'15; 3 – Jul'15-Sep'15; 4 – Sep'15-Nov'15; 5 – Nov'15-Jan'16; 6 – Jan'16-Mar'16; 7 – Mar'16-May'16; 8 – May'16-Jul'16; 9 – Jul'16-Sep'16

The lowest asymptotic length was recorded for oysters from the NBL site (77 mm), while oysters from the SVN and NUD sites had similar asymptotic lengths, 88.64 mm and 87.98 mm, respectively (Table 4).

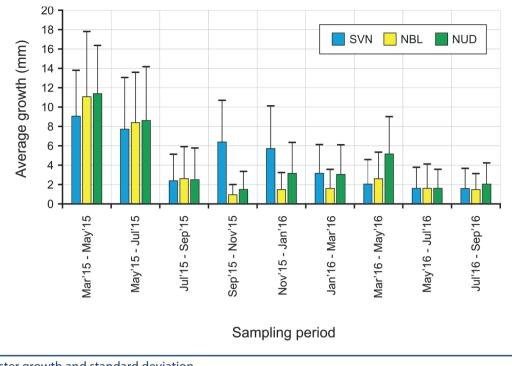
Table 4

Oyster growth parameters for each site					
Parameter	NBL	NUD	SVN		
L _{_∞} (mm)*	77	87.98	88.64		
k (year ⁻¹)**	1.965	1.676	2.101		
*1 a comparation size: ** k growth coefficient					

*L∞ – asymptotic size; ** k – growth coefficien

Oysters growth in IMTA system

35



Average oyster growth and standard deviation

4. Discussion

Figure 4

The implementation of IMTA using fish and bivalves has yielded contrasting results (Mazzola & Sarà 2001; Cheshuk et al. 2003; Lander et al. 2004; 2012; Peharda et al. 2007; Navarrete-Mier et al. 2010; Reid et al. 2010; MacDonald et al. 2011; Aguado-Giménez et al. 2014; Irisarri et al. 2015; Župan et al. 2016; Sanz-Lazaro & Sanchez-Jerez 2017). The present study demonstrated statistically significant spatial and temporal differences in the growth of oysters. Monoculture yielded better growth, while significantly lower growth rates were observed for oysters farmed near fish cages, consistent with the findings of Župan (2012) and Bajnoci (2014) for bivalve cultivation. Župan (2012) recommended avoiding sites near fish cages for bivalve farming due to the direct and intense impact from fish farming, while Sarà et al. (2009) reported that mussels grown near fish farms had higher growth rates compared to those grown far away. Sarà et al. (2012) demonstrated, however, through Dynamic Energy Budget modeling, that mussels and oysters farmed close to fish cages could reach a greater maximum length compared to those farmed far away. Lander et al. (2004) reported a 50% improvement in the growth of Mytilus edulis cultured next to Salmo salar farms. In contrast, Navarrete-Mier et al. (2010) and Irisarri et al. (2015) observed no differences in the growth of mussels and oysters farmed at varying distances from fish cages.

Furthermore, although Aguado-Giménez et al. (2014) showed that *O. edulis* cultured next to *S. aurata* and *D. labrax* farms in open-sea conditions use fish farm waste, the increase in growth was negligible. The above differences may result from differences in cultured fish and bivalve species, local primary production, as well as experimental designs (Peharda et al. 2007; Župan et al. 2014).

The oysters showed the most intense growth during the first period, in spring 2015. This observation is similar to that of Navarrete-Mier et al. (2010) in the western Mediterranean. There are several factors that affect the growth of bivalves, of which food supply is considered the most important. Since food supply depends on temperature, salinity, depth, and other factors, it is challenging to quantify the exact effect of a single environmental factor on the growth of bivalves (Gosling 2003). The position of the ropes on the rafts and the position of the bivalves relative to currents are also factors that can affect the growth of bivalves (Peharda et al. 2007). Since spring and summer are the periods of the highest primary production in Boka Kotorska Bay, as well as the period when temperatures rise, it can be concluded that an adequate food supply and favorable temperatures contributed to the higher oyster growth during spring and early summer in this study. It is important to note that Boka Kotorska Bay is a ROFI (Region of Freshwater Influence) due to the presence of rivers, streams, submarine springs, high precipitation, all of which enrich the bay with nutrients, leading to phytoplankton growth (Bellafiore et al. 2011; Drakulović et al. 2011; 2012; 2017).

When comparing oyster growth across sampling periods, it is evident that growth dynamics varied by location. During the first three sampling periods, oysters from the IMTA sites (NUD and NBL) exhibited more intense growth compared to oysters in monoculture (SVN). However, during the next three sampling periods, intense growth of oysters from the SVN site was observed compared to oysters from the NUD and NBL sites (Fig. 4). Aquado-Giménez et al. (2014) observed similar differences in growth dynamics of flat oysters between IMTA and reference locations in the western Mediterranean, while Handå et al. (2012) found that fish farming contributed to higher growth rate of bivalves only at certain times of the year. Although the observed pattern of growth dynamics in our study suggests that during the first three study periods the oysters at the IMTA sites were most likely feeding on organic matter originating from fish farms, further research effort should focus on verifying this fact, as the observed results in growth rates do not necessarily prove the assimilation of fish farming waste. The observed differences in growth may also be due to a general difference in trophic condition between the sites, not just the presence of fish farms.

The highest oyster mortality at the site adjacent to fish cages, as reported in this study, has also been observed at other Mediterranean farms (Sarà et al. 2007). A thick fouling community was observed during the fieldwork at this site throughout the study period, leading to conclusion that these two aspects are interdependent. A dense fouling community can cause growth stagnation and higher mortality rates in flat oysters (Stjepčević 1974). The highest mortality observed in the summer and early autumn of 2015 in this study coincides with the period of highest temperature and salinity. Higher mortality of flat oysters in summer has been reported along the Adriatic Sea (Zrnčić et al. 2007), in other Mediterranean areas (Carlucci et al. 2010), and along the coasts of the United Kingdom and France (Askew 1972; Robert et al. 1991). Stjepčević (1974) indicated that unfavorable environmental conditions, such as high temperature and salinity, are devastating to flat oysters.

Mandić & Huter (2014) reported that the production cycle of flat oysters in Boka Kotorska Bay is 24 to 30 months, a timeframe that also applies to flat oysters farmed along the Croatian coast (Radetić 2010; Zelić 2015). The results obtained in this study concerning the production cycles of flat oysters (23 to 25 months at SVN; 25 to 27 months at NUD and NBL sites) are consistent with the literature data mentioned above.

5. Conclusions

The results of this study make a valuable contribution to the understanding of IMTA farming of flat oysters in coastal marine aquaculture. One of the major challenges of IMTA is to comprehend the flow and dynamics of organic particles originating from fish farms, which are highly dependent on physical, chemical, and biological parameters. This is crucial because filter feeders can effectively feed on these particles and reduce their negative impact on the marine environment and further increase the productivity of the entire system. Based on the findings of this study, it is apparent that further research is necessary in this area. Therefore, there are plans to significantly expand research on this topic.

Acknowledgements

The authors express their gratitude to Marko Nikolić, Mitar Mandić, Boško Šupica, Teodor Šupica and the employees of the fish and shellfish farm in Orahovac for their valuable assistance during the fieldwork. The authors would also like to extend their appreciation to the anonymous reviewers for providing constructive feedback and suggestions that significantly improved the quality of the manuscript.

References

- Aguado-Giménez, F., Hernández, M. D., Cerezo-Valverde, J., Piedecausa, M. A., & García-García, B. (2014). Does flat oyster (*Ostrea edulis*) rearing improve under open-sea integrated multi-trophic conditions? *Aquaculture International, 22*(2), 447–467. https://doi.org/10.1007/s10499-013-9653-6
- Askew, C. G. (1972). The growth of oysters *Ostrea edulis* and *Crassostrea gigas* in Emsworth Harbour. *Aquaculture* (*Amsterdam, Netherlands*), 1, 237–259. https://doi. org/10.1016/0044-8486(72)90026-9
- Bajnoci, A. (2014). Effects of organic input from fish farming on the condition of mussels (Mytilus galloprovincialis) in Bistrina. Final thesis, University of Dubrovnik, Croatia. (In Croatian).
- Barrington, K., Chopin, T., & Robinson, S. (2009). Integrated multi-trophic aquaculture (IMTA) in marine temperate waters. In D. Soto (Eds.), *Integrated mariculture: A global review* (pp. 7–46). FAO fisheries and aquaculture technical paper, FAO.
- Bellafiore, D., Guarnieri, A., Grilli, F., Penna, P., Bortoluzzi, G., Giglio, F., & Pinardi, N. (2011). Study of the hydrodynamical processes in the Boka Kotorska Bay with a finite element model. *Dynamics of Atmospheres and Oceans*, 52(1-2), 298–

www.oandhs.ug.edu.pl

321. https://doi.org/10.1016/j.dynatmoce.2011.03.005

- Carlucci, R., Sassanelli, G., Matarrese, A., Giove, A., & D'Onghia, G. (2010). Experimental data on growth, mortality and reproduction of Ostrea edulis (L., 1758) in a semi-enclosed basin of the Mediterranean Sea. Aquaculture (Amsterdam, Netherlands), 306(1-4), 167–176. https://doi.org/10.1016/j. aquaculture.2010.05.026
- Cheshuk, B. W., Purser, P. J., & Quintana, G. (2003). Integrated open-water mussel (*Mytilus plantatus*) and Antlantic salmon (*Salmo salar*) culture in Tasmania, Australia. *Aquaculture (Amsterdam, Netherlands), 218*(1-4), 357–378. https://doi.org/10.1016/S0044-8486(02)00640-3
- Cunha, M. E., Quental-Ferreira, H., Parejo, A., Gamito, S., Ribeiro, L., Moreira, M., Montiro, I., Soares, F., & Pousão-Ferreira, P. (2019). Understanding the individual role of fish, oyster, phytoplankton and macroalgae in the ecology of integrated production in earthen ponds. *Aquaculture* (*Amsterdam, Netherlands*), 512, 734297. https://doi. org/10.1016/j.aquaculture.2019.734297
- Drakulović, D., Vuksanović, N. & Joksimović, D. (2011). Dynamics of phytoplankton in Boka Kotorska Bay. *Studia Marina*, *25*(1), 1–20.
- Drakulović, D., Pestorić, B., Cvijan, M., Krivokapić, S., & Vuksanović, N. (2012). Distribution of phytoplankton community in Kotor Bay (south-eastern Adriatic Sea). *Open Life Sciences*, 7(3), 470–486. https://doi.org/10.2478/ s11535-012-0023-6
- Drakulović, D., Gvozdenović, S., Joksimović, D., Mandić, M., & Pestorić, B. (2017). Toxic and potentially toxic phytoplankton in the mussel and fish farms in the transitional area of Montenegrin coast (south-eastern Adriatic Sea). *Turkish Journal of Fisheries and Aquatic Sciences*, *17*(5), 885–900. https://doi.org/10.4194/1303-2712-v17_5_05
- Gayanilo, P. C., Sparre, P., & Pauly, D. (2005). FAO-ICLARM stock assessment tools II. User's guide. FAO.
- Giangrande, A., Pierri, C., Arduini, D., Borghese, J., Licciano, M., Trani, R., Corriero, G., Basile, G., Cecere, E., Petrocelli, A., Stabili, L., & Longo, C. (2020). An innovative IMTA system: Polychaetes, sponges and macroalgae co-cultured in a southern Italian in-shore mariculture plant (Ionian Sea). *Journal of Marine Science and Engineering*, *8*, 733. https:// doi.org/10.3390/jmse8100733
- Gosling, E. M. (2003). Bivalve Molluscs. Biology, ecology and culture. Blackwell Publishing. https://doi. org/10.1002/9780470995532
- Grebe, G. S., Byron, C. J., Brady, D. C., Geisser, A. H., & Brennan, K. D. (2021). The nitrogen bioextraction potential of near shore *Saccharina latissima* cultivation and harvest in the Western Gulf of Maine. *Journal of Applied Phycology*, *33*, 1741–1757. https://doi.org/10.1007/s10811-021-02367-6
- Grosso, L., Rakaj, A., Fianchini, A., Morroni, L., Cataudella, S., & Scardi, M. (2021). Integrated multi-trophic aquaculture (IMTA) system combining the sea urchin *Paracentrotus*

lividus, as primary species, and the sea cucumber *Holothuria tubulosa* as extractive species. *Aquaculture* (*Amsterdam, Netherlands*), 534, 736268. https://doi. org/10.1016/j.aquaculture.2020.736268

- Gvozdenović, S., Mandić, M., Pešić, V., Nikolić, M., Pešić, A., & Ikica, Z. (2017). Comparison between IMTA and monoculture farming of mussels (*Mytilus galloprovincialis* L.) in the Boka Kotorska Bay. *Acta Adriatica*, 58(2), 271–284. https://doi.org/10.32582/aa.58.2.7
- Handå, A., Min, H., Wang, X., Broch, O. J., Reitan, K. I., Reinertsen, H., & Olsen, Y. (2012). Incorporation of fish feed and growth of blue mussels (*Mytilus edulis*) in close proximity to salmon (*Salmo salar*) aquaculture: Implications for integrated multi-trophic aquaculture in Norwegian coastal waters. *Aquaculture (Amsterdam, Netherlands), 356-357*, 328–341. https://doi.org/10.1016/j.aquaculture.2012.04.048
- Irisarri, J., Cubillo, A. M., Fernández-Reiriz, M. J., & Labarta, U. (2015). Growth variations within a farm of mussels (*Mytilus galloprovincialis*) held near fish cages: Importance for the implementation of integrated aquaculture. *Aquaculture Research*, 46, 1988–2002. https://doi.org/10.1111/ are.12356
- Kleitou, P., Kletou, D., & David, J. (2018). Is Europe ready for integrated multi-trophic aquaculture? A survey on the perspectives of European farmers and scientists with IMTA experience. *Aquaculture (Amsterdam, Netherlands), 490*, 136–148. https://doi.org/10.1016/j. aquaculture.2018.02.035
- Lander, T., Barrington, K., Robinson, S., MacDonald, B., & Martin, J. (2004). Dynamic of the blue mussel as an extractive organism in an integrated aquaculture system. *Bulletin of the Aquaculture Association of Canada, 104*(3), 19–28.
- Lander, T. R., Robinson, S. M. C., MacDonald, B. A., & Martin, J. D. (2012). Enhanced growth rates and condition index of blue mussels (*Mytilus edulis*) held at the integrated multitrophic aquaculture sites in the Bay of Fundy. *Journal of Shellfish Research*, *31*(4), 997–1007. https://doi. org/10.2983/035.031.0412
- MacDonald, B. A., Robinson, S. M. C., & Barrington, K. A. (2011). Feeding activity of mussels (*Mytilus edulis*) held in the field at an integrated multi-trophic aquaculture (IMTA) site (*Salmo salar*) and exposed to fish food in the laboratory. *Aquaculture (Amsterdam, Netherlands), 314*(1-4), 244–251. https://doi.org/10.1016/j.aquaculture.2011.01.045
- Mandić, M. & Huter, A. (2014). Technical and technological characteristics of shellfish farms. Project on the technical-technological conditions of commercial farming of oysters (Ostrea edulis) and mussels (Mytilus galloprovincialis) in the ecological conditions of Risan Bay, Area sector 8 (Turski rt Kostanjica Donji Morinj). Montenegro: Institute of Marine Biology, University of Montenegro. (In Montenegrin).
- Mandić, M., Ikica, Z., & Gvozdenović, S. (2016). Mariculture in the Boka Kotorska Bay: Tradition, current state and

Slađana Nikolić, Milica Mandić, Vladimir Pešić, Zdravko Ikica, Ines Peraš

perspective. In A. Joksimović, M. Đurović, A. V. Semenov, I. S. Zonn, & A. G. Kostianoy (Eds.), The Boka Kotorska Bay Environment (pp. 395–409). Springer. https://doi. org/10.1007/698_2016_33

38

- Mazzola, A., & Sarà, G. (2001). The effect of fish farming organic waste on food availability for bivalve molluscs (Gaeta Gulf, Central Tyrrhenian, MED): Stable carbon isotopic analysis. *Aquaculture (Amsterdam, Netherlands), 192*(2-4), 361–379. https://doi.org/10.1016/S0044-8486(00)00463-4
- MONSTAT. (2023). Production of fish and bivalves aquaculture and mariculture. Retrieved March 01, 2023, from https:// www.monstat.org/cg/page.php?id=2032&pageid=162. (In Montenegrin).
- Navarrete-Mier, F., Sanz-Lázaro, C., & Marin, A. (2010). Does bivalve molluscs polyculture reduce marine fin fish farming environmental impact? *Aquaculture (Amsterdam, Netherlands)*, 306(1-4), 101–107. https://doi.org/10.1016/j. aquaculture.2010.06.013
- Nederlof, M. A. J., Fang, J., Dahlgren, T. G., Rastrick, S. P. S., Smaal,
 A. C., Strand, Ø., Sveier, H., Verdegem, M. C. J., & Jansen,
 H. M. (2020). Application of polychaetes in (de)coupled integrated aquaculture: An approach for fish waste bioremediation. *Aquaculture Environment Interactions*, *12*, 385–399. https://doi.org/10.3354/aei00371
- Official Gazette of Montenegro 65/2015 (2015). Order about prohibiting the hunting and marketing of fish fry, immature fish and other marine organisms. No. 0/65/2015/1310. Montenegro: Public Institution Official Gazette of Montenegro. (In Montenegrin).
- Peharda, M., Župan, I., Bavčević, L., Frankić, A., & Klanjšček, T. (2007). Growth and condition index of mussel *Mytilus* galloprovincialis in experimental integrated aquaculture. Aquaculture Research, 38(1), 1714–1720. https://doi. org/10.1111/j.1365-2109.2007.01840.x
- Radetić, A. (2010). Impact of ecological parameters on seasonal fluctuation in condition index of farmed European flat oyster Ostrea edulis (Linnaeus, 1758) in Malostonski Bay. Final thesis, University of Dubrovnik, Croatia. (In Croatian).
- Redmond, K. J., Magnesen, T., Hansen, P. K., Strand, Ø., & Meier, S. (2010). Stable isotopes and fatty acids as tracers of the assimilation of salmon fish feed in blue mussels (*Mytilus edulis*). Aquaculture (Amsterdam, Netherlands), 298(3-4), 202–210. https://doi.org/10.1016/j. aquaculture.2009.10.002
- Reid, G. K., Liutkus, M., Bennett, A., Robinson, S. M. C., MacDonald, B., & Page, F. (2010). Absorption efficiency of blue mussels (*Mytilus edulis* and *M. trossulus*) feeding on Atlantic salmon (*Salmo salar*) feed and fecal particulates: Implications for integrated multi-trophic aquaculture. *Aquaculture (Amsterdam, Netherlands), 299*(1-4), 165–169. https://doi.org/10.1016/j.aquaculture.2009.12.002
- Robert, R., Borel, M., Pichot, Y., & Trut, G. (1991). Growth and mortality of the European oyster *Ostrea edulis* in the Bay of Arcachon (France). *Aquatic Living Resources, 4*(4), 265–274.

https://doi.org/10.1051/alr:1991028

- Sanz-Lazaro, C., & Sanchez-Jerez, P. (2017). Mussels do not directly assimilate fish farm wastes: Shifting the rationale of integrated multi-trophic aquaculture to a broader scale. *Journal of Environmental Management, 201*, 82–88. https:// doi.org/10.1016/j.jenvman.2017.06.029 PMID:28649010
- Sarà, G., Lo Martire, M., Buffa, G., Mannino, A. M., & Badalamenti, F. (2007). The fouling community as an indicator of fish farming impact in Mediterranean. *Aquaculture Research*, 38(1), 66–75. https://doi.org/10.1111/j.1365-2109.2006.01632.x
- Sarà, G., Zenone, A., & Tomasello, A. (2009). Growth of *Mytilus galloprovincialis* (Mollusca, Bivalvia) close to fish farms: A case of integrated multi-trophic aquaculture within the Tyrrhenian Sea. *Hydrobiologia*, 636(1), 129–136. https://doi.org/10.1007/s10750-009-9942-2
- Sarà, G., Reid, G. K., Rinaldi, A., Palmeri, V., Troell, M., & Kooijman, S. A. L. M. (2012). Growth and reproductive simulation of candidate shellfish species at fish cages in the Southern Mediterranean: Dynamic Energy Budget (DEB) modelling for integrated multi-trophic aquaculture. *Aquaculture* (*Amsterdam, Netherlands*), 324-325, 259–266. https://doi. org/10.1016/j.aquaculture.2011.10.042
- Stjepčević, J. (1974). Ecology of Mediterranean mussel (Mytilus galloprovincialis Lamk.) and European flat oyster (Ostrea edulis L.) on farms in Boka Kotorska Bay. Studia Marina, 7, 6–164. (In Montenegrin).
- Tičina, V., Katavić, I., & Grubišić, L. (2020). Marine aquaculture impacts on marine biota in oligotrophic environments of the Mediterranean Sea – A Review. *Frontiers in Marine Science*, 7, 217. https://doi.org/10.3389/fmars.2020.00217
- Troell, M., Halling, C., Neori, A., Chopin, T., Buschmann, A. H., Kautsky, N., & Yarish, C. (2003). Integrated mariculture: Asking the right questions. *Aquaculture (Amsterdam, Netherlands), 226*(1-4), 69–90. https://doi.org/10.1016/ S0044-8486(03)00469-1
- Zelić, I. (2015). *Bivalve farming*. Final thesis, University of Split, Croatia. (In Croatian).
- Zrnčić, S., Oraić, D., Mihaljević, Ž., & Zanella, D. (2007). Impact of varying cultivation depths on growth rate and survival of the European flat oyster Ostrea edulis L. Aquaculture Research, 38(12), 1305–1310. https://doi.org/10.1111/ j.1365-2109.2007.01804.x
- Župan, I. (2012). Integrated aquaculture of Mediterranean mussel (Mytilus galloprovincialis Lamarck, 1819) and Noah's ark shell (Arca noae Linnaeus, 1758) on fish farms. Doctoral dissertation, University of Split and University of Dubrovnik, Croatia. (In Croatian).
- Župan, I., Peharda, M., Dolenec, T., Dolenec, M., Rožić, P. Ž., Lojen, S., Ezgeta-Balić, D., & Arapov, J. (2014). Aquaculture assessment of Noah's ark (*Arca noae* Linnaeus, 1758) in the central Adriatic Sea (Croatia). *Journal of Shellfish Research*, 33(2), 433–441. https://doi.org/10.2983/035.033.0212
- Župan, I., Šarić, T., Mokos, M., Gangemi, J., & Cipriano, A. (2016).

www.oandhs.ug.edu.pl

Oysters growth in IMTA system

Comparison of mussel production parameters from traditional and IMTA sites in the Adriatic Sea (Croatia). Retrieved November 20, 2022, from https://www. researchgate.net/publication/311678682_COMPARISON_ OF_MUSSEL_PRODUCTION_PARAMETERS_FROM_ TRADITIONAL_AND_IMTA_SITES_IN_THE_ADRIATIC_ SEA_CROATIA